

piagero NP-31 NP-11

MIDI Reference

MIDI Functions	2
MIDI Transmit/Receive Channel Selection	2
Local Control ON/OFF	2
Program Change ON/OFF	3
Control Change ON/OFF	3
MIDI Data Format	4

MIDI Functions

You can make detailed adjustments to MIDI settings.

MIDI Transmit/Receive Channel Selection

In any MIDI control setup, the MIDI channels of the transmitting and receiving devices must be matched for proper data transfer.

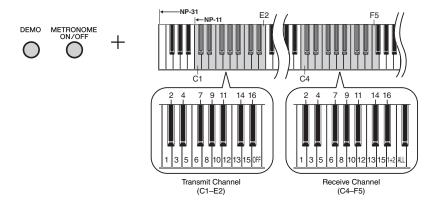
This parameter enables you to specify the channel on which the instrument transmits or receives MIDI

Setting the Transmit Channel

While holding down the [DEMO] button, press and hold the [METRONOME ON/OFF] button, then press one of the C1–E2 keys.

Setting the Receive Channel

While holding down the [DEMO] button, press and hold the [METRONOME ON/OFF] button, then press one of the C4–F5 keys.



NOTE ,

In Dual, Voice 1 data is transmitted on its specified channel and Voice 2 data is transmitted on the next greater channel number relative to the specified channel. In this case, no data is transmitted if the transmit channel is set to "OFF."

NOTE I

ALL:

"Multi-timbre" Receive. This allows simultaneous reception of different parts on all 16 MIDI channels, enabling the instrument to play multi-channel song data received from a music computer or sequencer.

1+2:

"1+2" Receive. This allows simultaneous reception on channels 1 and 2 only, enabling the instrument to play 1 and 2 channel song data received from a music computer or sequencer.

NOTE |

Program change and other like channel messages received will not affect the panel settings of the instrument or the notes you play on the keyboard.

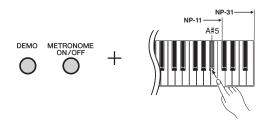
NOTE .

Data for the demo song and piano preset songs cannot be transmitted via MIDI.

Local Control ON/OFF

"Local Control" refers to the fact that, normally, the keyboard of the instrument controls its internal tone generator, allowing the internal voices to be played directly from the keyboard. This situation is "Local Control On," since the internal tone generator is controlled locally by its own keyboard. Local control can be turned OFF, however, so that the keyboard of the instrument does not play the internal voices, but the appropriate MIDI information is still transmitted via the MIDI OUT terminal when notes are played on the keyboard. At the same time, the internal tone generator responds to MIDI information received via the MIDI IN terminal.

While holding down the [DEMO] button, press and hold the [METRONOME ON/OFF] button, then press one of the A#5 key. Pressing the A#5 key repeatedly toggles between Local Control On and Off.

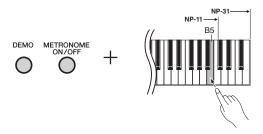


NOTE |
Default setting: ON

Program Change ON/OFF

Normally the instrument will respond to MIDI program change numbers received from an external keyboard or other MIDI device, causing the same numbered voice to be selected on the corresponding channel (the keyboard voice does not change). The instrument will normally also send a MIDI program change number whenever one of its voices is selected, causing the same numbered voice or program to be selected on the external MIDI device if the device is set up to receive and respond to MIDI program change numbers. This function makes it possible to cancel program change number reception and transmission so that voices can be selected on the instrument without affecting the external MIDI device.

While holding down the [DEMO] button, press and hold the [METRONOME ON/OFF] button, then press one of the B5 key. Pressing the B5 key repeatedly toggles between Program Change On and Off.



NOTE |

For information on program change numbers for each of the Voices of the instrument, refer to page 4.

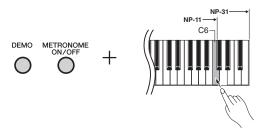
NOTE I

Default setting: ON

Control Change ON/OFF

Normally the instrument will respond to MIDI control change data received from an external MIDI device or keyboard, causing the voice on the corresponding channel to be affected by pedal and other "control" settings received from the controlling device (the keyboard voice is not affected). The instrument also transmits MIDI control change information when the pedal or other appropriate controls are operated. This function makes it possible to cancel control change data reception and transmission so that, for example, the pedal of the instrument and other controls can be operated without affecting an external MIDI device.

While holding down the [DEMO] button, press and hold the [METRONOME ON/OFF] button, then press one of the C6 key. Pressing the C6 key repeatedly toggles between Control Change On and Off.



NOTE |

For information on control changes that can be used with the instrument, refer to page 4.

NOTE I

Default setting: ON

MIDI Data Format

If you're already very familiar with MIDI, or are using a computer to control your music hardware with computer-generated MIDI messages, the data provided in this section can help you to control the NP-31 NP-11.

1. NOTE ON/OFF

Data format: [9nH] -> [kk] -> [vv]

9nH = Note ON/OFF event (n = channel number) Note number (Transmit: 09H-78H = A-2-C8 /

Receive: 00H-7FH = C-2-G8)

Velocity (Key ON = 01H-7FH, Key OFF = 00H)

Data format: [8nH] -> [kk] -> [vv] (reception only)

8nH = Note OFF event (n = channel number)

Note number: 00H-7FH = C-2-G8)

vv = Velocity

2. CONTROL CHANGE

Data format: [BnH] -> [cc] -> [vv]

BnH = Control change (n = channel number)

Control number

Data Range vv =

(1) Bank Select

ссН Data Range (vvH) Parameter 00H Bank Select MSB 00H:Normal Bank Select LSB 20H 00H...7FH

Bank selection processing does not occur until receipt of next Pro-

gram Change message.

(2) Main Volume

ссН Parameter Data Range (vvH) 07H Volume 00H...7FH

(3) Expression (reception only)

Parameter Data Range (vvH) 0BH Expression 00H...7FH

(4) Sustain

Data Range (vvH) ccH Parameter 00H...7FH 40H Sustain

(5) Sostenuto (reception only)

Data Range (vvH) Parameter

00H...3FH:off, 40H...7FH:on 42H Sostenuto

(6) Soft Pedal (reception only)

ссН Parameter Data Range (vvH)

43H Soft Pedal 00H...3FH:off, 40H...7FH:on

(7) Effect1 Depth (Reverb Send Level)

ссН Parameter Data Range (vvH) 5BH Effect1 Depth 00H...7FH

Adjusts the reverb send level.

(8) Effect4 Depth (Variation Effect Send Level)

ссН Parameter Data Range (vvH) 5EH Effect4 Depth 00H...7FH

(9) RPN

65H **RPN** MSB **RPN** 64H LSB 06H Data Entry MSB 26H Data Entry LSB 60H Data Increment 61H Data Decrement

* Parameters that are controllable with RPN:

- Coarse Tune
- Fine Tune
- Pitch Bend Range

3. MODE MESSAGES

Data format: [BnH] -> [cc] -> [vv]

BnH = Control event (n = channel number)

Mode Message number

Data Range vv =

(1) All Sound Off

Data Range (vvH) ссН Parameter

78H All Sound Off NOH

(2) Reset All Controllers

ссН Parameter Data Range (vvH)

79H Reset All Controllers 00H

Resets controllers as follows.

Value Controller Expression 127 (max) Sustain Pedal 0 (off) Sostenuto 0 (off) Soft Pedal 0 (off)

(3) Local Control (reception only)

Data Range (vvH) ссН Parameter 7AH Local Control 00H (off), 7FH (on)

(4) All Notes Off

Parameter Data Range (vvH) ссН

All Notes Off 00H

Switches OFF all the notes that are currently ON on the specified channel. Any notes being held by the sustain or sostenuto pedal will continue to sound until the pedal is released.

(5) Omni Off (reception only)

Data Range (vvH) ссН Parameter

Omni Off Same processing as for All Notes Off.

(6) Omni On (reception only)

ссН Parameter Data Range (vvH)

Omni On Same processing as for All Notes Off.

(7) Mono (reception only)

ссН Parameter Data Range (vvH)

00H Mono

Same processing as for All Sound Off.

(8) Poly (reception only)

ссН Parameter Data Range (vvH)

Same processing as for All Sound Off.

When Control Change is turned OFF, Control Change messages will not be transmitted or received.

- Local on/off, OMNI on/off are not transmitted. (The appropriate note off number is supplied with "All Note Off" transmission).
- When a voice bank MSB/LSB is received, the number is stored in the internal buffer regardless of the received order, then the stored value is used to select the appropriate voice when a program change message is received.
- Poly mode is always active. This mode will not change when the instrument receives a MONO/POLY mode message.

4. PROGRAM CHANGE

Data format: [CnH] -> [ppH]

CnH = Program event (n = channel number)

ppH = Program change number

P.C.#=Program Change number

NP-31 NP-11	MSB	LSB	P.C.#
Grand Piano 1	0	122	1
Grand Piano 2	0	112	1
E. Piano 1	0	122	6
E. Piano 2	0	122	5
Pipe Organ 1	0	123	20
Pipe Organ 2	0	122	20
Strings	0	122	49
Vibraphone	0	122	12
Harpsichord 1	0	122	7
Harpsichord 2	0	123	7

- · When program change reception is turned OFF, no program change data is transmitted or received.
- When you specify a program change as a number in the range of 0-127, specify a number that is one less than the program change number listed above. For example, to specify program change number 1, you would specify a value of 0.

5. Pitch Bend Change (reception only)

[EnH] -> [ccH] -> [ddH] ccH = LSB ddH = MSB

6. SYSTEM REALTIME MESSAGES

[rrH]

F8H: Timing clock FAH: Start FCH: Stop

FEH: Active sensing

Data	Transmission	Reception
F8H	Transmitted every	Received as 96-clock tempo timing
	96 clocks	when MIDI clock is set to External.
FAH	Song start	Song start
		Not received when the MIDI clock is set
		to Internal.
FCH	Song stop	Song stop
		Not received when the MIDI clock is set
		to Internal.
FEH	Transmitted every	If a signal is not received via MIDI for
	200 milliseconds	more than 400 milliseconds, the same
		processing will take place for All Sound
		Off, All Notes Off and Reset All Control-
		lers as when those signals are
		received.

 If an error occurs during MIDI reception, the Sustain, Sostenuto, and Soft effects for all channels are turned off and an All Note Off occurs.

7. SYSTEM EXCLUSIVE MESSAGES (Universal System Exclusive)

(1) Universal Realtime Message

Data format: [F0H] -> [7FH] -> [XnH] -> [04H] -> [01H] -> [IIH] -> [mmH] -> [F7H]

MIDI Master Volume

• Simultaneously changes the volume of all channels.

 When a MIDI master volume message is received, the volume only has affect on the MIDI receive channel, not the panel master volume.

F0H = Exclusive status

7FH = Universal Realtime

7FH = ID of target device

04H = Sub-ID #1=Device Control Message

01H = Sub-ID #2=Master Volume

llH = Volume LSB

mmH = Volume MSB

F7H = End of Exclusive

or

F0H = Exclusive status

7FH = Universal Realtime

XnH = When received, n=0-F.

X = irrelevant

04H = Sub-ID #1=Device Control Message

01H = Sub-ID #2=Master Volume

llH = Volume LSB

mmH = Volume MSB

F7H = End of Exclusive

(2) Universal Non-Realtime Message (GM On)

General MIDI Mode On

Data format: [F0H] -> [7EH] -> [XnH] -> [09H] -> [01H] -> [F7H]

F0H = Exclusive status

7EH = Universal Non-Realtime

7FH = ID of target device

09H = Sub-ID #1=General MIDI Message

01H = Sub-ID #2=General MIDI On

F7H = End of Exclusive

or

F0H = Exclusive status

7EH = Universal Non-Realtime

XnH = When received, n=0-F.

X = irrelevant

09H = Sub-ID #1=General MIDI Message

01H = Sub-ID #2=General MIDI On

F7H = End of Exclusive

When the General MIDI mode ON message is received, the MIDI system will be reset to its default settings.

This message requires approximately 50ms to execute, so sufficient time should be allowed before the next message is sent.

8. SYSTEM EXCLUSIVE MESSAGES (XG Standard)

(1) XG Native Parameter Change

Data format: [F0H] -> [43H] -> [1nH] -> [4CH] -> [hhH] -> [mmH] -> [//H] -> [ddH] -> [F7H]

F0H = Exclusive status

43H = YAMAHA ID

1nH = When received, n=0-F.

When transmitted, n=0.

4CH = Model ID of XG

hhH = Address High

Till - Address Hig

mmH = Address Mid

llH = Address Low

ddH = Data

F7H = End of Exclusive

Data size must match parameter size (2 or 4 bytes).

When the XG System On message is received, the MIDI system will be reset to its default settings.

The message requires approximately 50ms to execute, so sufficient time should be allowed before the next message is sent.

(2) XG Native Bulk Data (reception only)

Data format: [F0H] -> [43H] -> [0nH] -> [4CH] -> [aaH] -> [bbH] -> [hhH] -> [mmH] -> [l/H] ->[ddH] ->...-> [ccH] -> [F7H]

F0H = Exclusive status

43H = YAMAHA ID

0nH = When received, n=0-F.

When transmitted, n=0.

4CH = Model ID of XG

aaH = ByteCount

bbH = ByteCount

hhH = Address High

mmH = Address Mid

llH = Address Low

ddH = Data

П

ccH = Check sum

F7H = End of Exclusive

- Receipt of the XG SYSTEM ON message causes reinitialization of relevant parameters and Control Change values. Allow sufficient time for processing to execute (about 50 msec) before sending the NP-31 NP-11 another message.
- XG Native Parameter Change message may contain two or four bytes of parameter data (depending on the parameter size).
- For information about the Address and Byte Count values, refer to Table 1 below. Note that the table's Total Size value gives the size of a bulk block. Only the top address of the block (00H, 00H, 00H) is valid as a bulk data address.

9. SYSTEM EXCLUSIVE MESSAGES

(Digital Piano MIDI Format)

Data format: [F0H] -> [43H] -> [73H] -> [01H] -> [nnH] -> [F7H]

F0H = Exclusive status

43H = Yamaha ID

73H = Digital Piano ID

01H = Product ID (digital piano common)

nnH = Substatus

02H Internal MIDI clock

03H External MIDI clock

F7H = End of Exclusive

10. SYSTEM EXCLUSIVE MESSAGES (Special Control)

Data format: [F0H] -> [43H] -> [73H] -> [7FH] -> [4BH] -> [11H] -> [0nH] -> [ccH] -> [vvH] -> [F7H]

F0H = Exclusive status

43H = Yamaha ID 73H = Digital Piano ID

7FH = Extended Product ID

4BH = Product ID (NP-11: 4BH, NP-31/31S: 4BH)

11H = Special control

0nH = Control MIDI change (n=channel number)

cc = Control number

vv = Value

F7H = End of Exclusive

Control Channel ccH vvH

Channel Detune ch: 00H-0FH 43H (Sets the Detune value for

each channel) 00H-7FH

Voice Reserve ch: 00H-0FH 45H 00H: Reserve off

7FH : on*

* When Volume, Expression is received for Reserve On, they will be effective from the next Key On. Reserve Off is normal.

11. SYSTEM EXCLUSIVE MESSAGES (Others)

Data format: [F0H] -> [43H] -> [1nH] -> [27H] -> [30H] -> [00H] -> [00H] -> [mmH] -> [l/H] -> [ccH] -> [F7H]

Master Tuning (XG and last message priority) simultaneously

changes the pitch of all channels.

F0H = Exclusive Status

43H = Yamaha ID

1nH = When received, n=0-F. When transmitted, n=0.

27H = Model ID of TG100

30H = Sub ID 00H =

00H =

mmH = Master Tune MSB

*ll*H = Master Tune LSB

ccH = irrelevant (under 7FH)

F7H = End of Exclusive

<Table 1>

MIDI Parameter Change table (SYSTEM)					
Address (H)	Size (H)	Data (H)	Parameter	Description	Default value (H)
00 00 00	4	020C-05F4(*1)	MASTER TUNE	-50-+50[cent]	00 04 00 00
01				1st bit 3-0 -> bit 15-12	400
02				2nd bit 3-0 -> bit 11-8	
03				3rd bit 3-0 -> bit 7-4	
				4th bit 3-0 -> bit 3-0	
04	1	00-7F	MASTER VOLUME	0–127	7F
7E		00	XG SYSTEM ON	00=XG sytem ON	
7F		00	RESET ALL PARAMETERS	00=ON (receive only)	

TOTAL SIZE 07
*1: Values lower than 020CH select -50 cents. Values higher than 05F4H select +50 cents.

<Table 2>

MIDI Parameter Change table (EFFECT 1)

Refer to the "Effect MIDI Map" for a complete list of Reverb, Chorus and Variation type numbers.

Address (H) 02 01 00	Size (H) 2	Data (H) 00–7F 00–7F	Parameter REVERB TYPE MSB REVERB TYPE LSB	Description Refer to Effect MIDI Map 00 : basic type	Default value (H) 01 (=HALL1) 00
02 01 40	2	00–7F 00–7F	VARIATION TYPE MSB VARIATION TYPE LSB	Refer to Effect MIDI Map 00 : basic type	00 (=Effect off) 00

^{• &}quot;VARIATION" refers to the EFFECT on the panel.

• Effect MIDI Map

REVERB		
	MSB	LSB
ROOM	02H	10H
HALL 1	01H	10H
HALL 2	01H	11H
STAGE	03H	10H
OFF	00H	00H
EFFECT		
EFFECT	MSB	LSB
EFFECT CHORUS	MSB 42H	LSB 10H
CHORUS	42H	10H
CHORUS PHASER	42H 48H	10H 10H
CHORUS PHASER TREMOLO	42H 48H 46H	10H 10H 10H

MIDI Implementation Chart

YAMAHA [Digital Keyboard] Date : 11, Nov 2010 Model NP-31 NP-11 MIDI Implementation Chart Version : 1.0

	TI TIIDI IMPICMENTA		
Function	Transmitted	Recognized	Remarks
Basic Default Channel Changed	1 1 - 16	1 - 16 1 - 16	
Mode Default Messages Altered	3 × ******	3 x x	
Note Number : True voice	0 - 127	0 - 127 0 - 127	
Velocity Note ON Note OFF	o 9nH,v=1-127	o 9nH, v=1-127	
After Key's Touch Ch's	x x	x x	
Pitch Bend	х	o 0 - 24 semi	
Control 0,32 Change 1 7 10 11 6,38 64 66,67 84 91,94 96-97 100-101	O X O X O X X O X X X X		Bank Select Modulation Main Volume Panpot Expression Data Entry Sustain Portamento Control Effect Depth RPN Inc, Dec RPN LSB, MSB
Prog Change : True #	o 0 - 127 ******	0 0 - 127	
System Exclusive	0	0	
Common : Song Pos. : Song Sel. : Tune		x x x	
System : Clock Real Time : Commands	0	0	
: All Sound Off Aux : Reset All Cntrls : Local ON/OFF Mes- : All Notes OFF sages: Active Sense : Reset	0 0 x 0 0 x	o (120,126,127) o (121) o (122) o (123-125) o	
Notes:			

o : Yes x : No